

Product Description

LF-AAA008-0700-12 is an 8W constant current flicker free LED driver. It has 0-10V/PWM/Rx dimming functions. The input voltage range is 220-240Vac. The output current can be adjusted via the DIP switch from 350mA to 700mA, in steps of 50mA.

Features

- IP20
- Suitable for Class II light fixtures
- Constant current output and the output current can be adjusted via the DIP switch
- Built-in active PFC function
- Standby power consumption < 0.5W
- 0-10//PWM/Rx dimming
- 5-year warranty (Please refer to the warranty condition.)

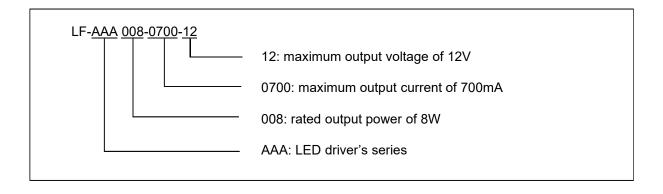


Applications



- Indoor office lighting
- Decorative lighting
- Commercial lighting
- Residential lighting

Product Naming



Electrical Characteristics

Model		LF-AAA008-0700-12							
	Output Voltage	2-12V	2-12V	2-12\	/ 2-12V	2-12V	2-12V	2-12V	2-12V
		Adjustable current via the DIP switch, please refer to the DIP Switch Table							
	Output Current	350mA	400mA	450m	A 500mA	550mA	600mA	650mA	700mA
Output	Flicker Index	IEC-Pst ≤1, CIE SVM ≤0.9, Modulation Depth ≤1% Conforms to the flicker free standard (IEEE Std 1789-2015)							
	Ripple Current	<10% (rated current)							
	Current Tolerance	±5%							
	Temperature Drift	±10%							
	Start-up Time	<1S@230Vac							
	Input Voltage	220-240Vac (voltage limit: 198-264Vac)							
	DC Input Voltage	180-280Vdc							
	Input Frequency	47Hz-63Hz							
	Input Current	0.1A Max							
	Power Factor	≥0.7	0	≥0.75 ≥0		≥0.80	≥0.85		≥0.90
	THD	<15% @230Vac (full load)							
la accet	Efficiency	≥65%	≥66%	≥67%	≥68%	≥69%	≥70%	≥71%	≥73%
Input	Inrush Current	≤30A&350uS@230Vac (Max)							
	Load Quantity	Circuit Breaker M		odel	B10	C10	E	316	C16
	Carried by the Circuit Breaker	Quantity (pcs)			40	40		65	65
	Surge Protection	L-N: 1KV							
	Leakage Current	≤0.7mA							
	Standby Power Consumption	≤0.5W (When the DIM OFF signal is effective)							
Protections	Open Circuit	<25V							
Protections	Short Circuit	Constant current mode							
	Working Temperature	-20℃~+45℃							
Environment Descriptions	Working Humidity	20-90%RH (no condensation)							
	Storage	-30°C~+ 80°C (six months under class I environment);							
	Temperature/Humidity	10-90%RH (no condensation)							
	Atmospheric Pressure	86KPa~106KPa							

www.lifud.com



	Certifications	TUV-ENEC, CCC, RCM, CE, CB			
	Withstanding Voltage	I/P-O/P (LED): 3.75KVac, O/P(LED)-O/P(DIM): 500Vac, I/P-O/P(DIM): 500Vac			
	Insulation Resistance	I/P-O/P: >100MΩ@500Vdc			
	Safety Standards	ENEC: EN61347-1: 2015, EN 61347-2-13: 2014/A1: 2017,			
		EN 62384: 2016/A1: 2009			
		CE-LVD: EN 61347-2-13: 2014/A1: 2017, EN 61347-1: 2015,			
Safety &		EN 62493: 2015			
Electromagnetic Compatibility		RCM: AS 61347.2-13: 2018			
		CB: IEC 61347-1: 2015, IEC61347-2-3: 2014,			
		IEC 61347-2-13: 2014/AMD1: 2016			
		CCC: GB19510.1-2009, GB19510.14-2009			
	EMI	CE-EMC/RCM: EN55015, EN61000-3-2, EN61000-3-3			
		CCC:GB/T17743, GB17625.1, GB17625.2			
	EMS	CE-EMC/RCM: EN61000-4-2, 3, 4, 5 (lightning strike 1KV), 6, 11			
		CCC: GB/T17626.2, 3, 4, 5 (lightning strike 1KV), 6, 11			
	IP Rating	IP20			
Others	RoHS	RoHS 2.0 (EU) 2015/863			
	Warranty Condition	5 yrs (Tc≤74°C)			
Remarks	 It is recommended that customer should install over voltage, under voltage and surge protection devices in the power supply circuits of the light fixtures to ensure safety before connecting to electricity. Please disconnect AC input before switching output current via the DIP switch. The PC cover, casing, end caps and other parts of the LED driver inside the LED light fixture must conform to UL94-V0 flammability standard or above. As an accessory, the LED driver is not the only factor determining the EMC performance of the LED light fixture. The structure and the wiring of the light fixture are also relevant. Thus it's strongly recommended the LED light fixture manufacturer should re-confirm the EMC of the whole LED light fixture. Unless otherwise stated, the parameters above are test results under these conditions: ambient temperature 25°C, humidity 50%, 100% load, maximum output current and input voltage 230Vac. 				

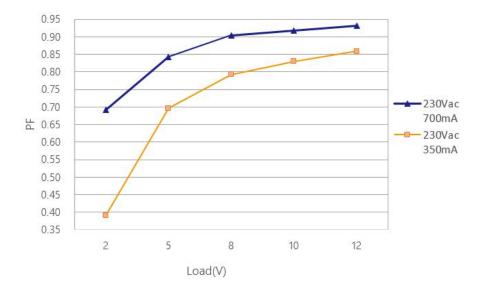
3 Service Hotline: +86 755 8373 9299

www.lifud.com

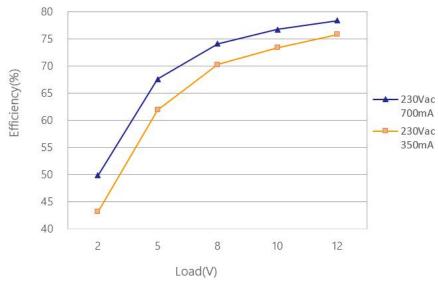


Product Characteristic Curves

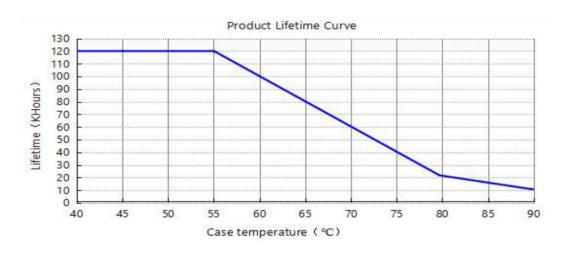
■ PF Curve



■ Efficiency Curve



■ Lifetime Curve





Instructions of Dimming Operation

■ Terminals

INPUT

DIM+	Positive electrode input of 0-10V/PWM/Rx dimming
DIM-	Negative electrode input of 0-10V/PWM/Rx dimming
AC-N	Input terminal of AC neutral wire
AC-L	Input terminal of AC live wire

OUTPUT

LED+	Positive electrode output of the driver
LED-	Negative electrode output of the driver

■ DIP Switch Table

Vo DC	I rated (CC)	1	2	3
2-12V	700mA	OFF	OFF	OFF
2-12V	650mA	OFF	OFF	ON
2-12V	600mA	OFF	ON	OFF
2-12V	550mA	OFF	ON	ON
2-12V	500mA	ON	OFF	OFF
2-12V	450mA	ON	OFF	ON
2-12V	400mA	ON	ON	OFF
2-12V	350mA	ON	ON	ON

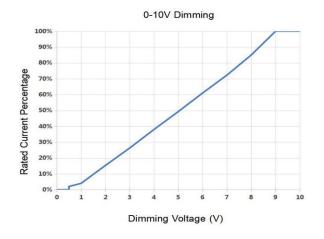
Remark: Except the settings mentioned in the table above, other DIP switch settings are default to be the maximum current 700mA.

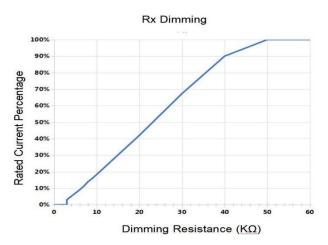
■ Operation Instructions of 0-10V/PWM/Rx Dimming

- Connect the 0-10V, PWM or Rx signals to the DIM terminal and the positive electrode connects to DIM+, and the negative electrode connects to DIM-.
- In 0-10V dimming mode, when the input voltage is less than 0.3V, the light will be turned off. When it's more than 0.5V, the light will be turned on. (±0.2V tolerance is acceptable.)
- The minimum dimming depth of 0-10V dimming is 0.2%.
- The dimming depth of PMW dimming is 0.2%.
- The dimming depth of Rx dimming is 0.2% (with a $50 \text{K}\Omega$ potentiometer).
- The pins of the DIM terminal without any signal connected: 100% rated output current.

Service Hotline: +86 755 8373 9299





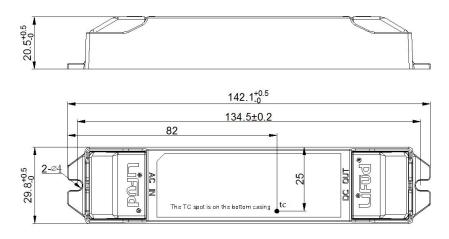




Label



Structure & Dimensions (unit: mm)





Packaging Specifications

Model	LF-AAA008-0700-12
Packaging Dimensions	385*285*210 mm (L*W*H)
Quantities	14 pcs/layer; 9 layers/ctn; 126 pcs/ctn
Weights	0.064 kg/pc; 8.5 kg±5%/ctn

Transportation & Storage

■ Transportation

- Suitable transportation means: vehicles, boats and aircraft.
- During transportation, there should be awnings for rain protection and sun protection. Civilized loading and unloading are required. There should be no severe vibration or impact.

■ Storage

• Storage in accordance with the provisions of the Class I environment. For products which have been stored for more than six months, they mustn't be used until they pass the re-inspection.

Attention

- Please use this product according to its specifications otherwise there may be malfunction.
- Use light fixtures that have not been certified or are not compatible with the LED drivers may cause fire or other hazards.
- Man-made damage, any use beyond the specification and non-original-factory modification are not covered by warranty.

7

Remark: The final interpretation right of the contents of this data sheet belongs to Lifud Technology Co., Ltd.

www.lifud.com Service Hotline: +86 755 8373 9299